



Liquid Flow Rate Meters for Precision Applications

MODEL 101, 102, 104 & 107 MICROTURBINE LIQUID FLO-SENSORS®



APPLICATION IDEAS

Precision flow measurement of samples in laboratories

Fuel cell liquid monitoring

 $\ensuremath{\mathsf{OEM}}$ for liquid analyzers, test stands, etc.

Totalizing chemical injection streams



PRODUCT DESCRIPTION

McMillan Model 101/102/104/107 FLO-SENSORS[®] are capable of measuring extremely low liquid flow rates from 13 mLpm up to 10 Lpm with a full scale accuracy of ±1.0% or better!

A wide variety of fluids may be measured. Repeatable results are achieved using a patented Pelton-type microturbine wheel. This proven design has been providing precision results since 1988 and has developed a well-deserved reputation for continuous operational service for many years without failure.

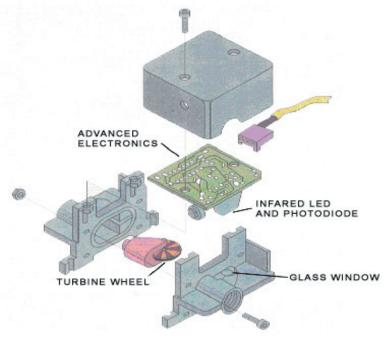
Because of the compact size and economical cost of these products, the Model 101/102/104/107 FLO-SENSORS are suitable for a wide variety of industrial, commercial, laboratory and O.E.M. applications. Some sample applications include measurement of hydrocarbon fluids, fuels, light oils, solvents, coolant, pesticides, mild acids, alkalis, and deionized water. Several power and output configurations are available, including both pulse and analog outputs. NIST Traceable certificates are available on all models.

PRINCIPLE OF OPERATION

McMillan's patented* microturbine wheel technology utilizes the Pelton turbine wheel concept. This design allows for use of a miniature turbine wheel similar in size to a U.S. dime (16 mm diameter, 0.75 mm thick). The wheel is supported on a very small sapphire shaft, held in position by two sapphire bearings. Due to the light weight of both the wheel and the shaft, the microturbine wheel virtually floats in the liquid. This flotation effect relieves force on the shaft and bearings, virtually eliminating wear.

As flow passes through the FLO-SENSOR, it is directed onto the very small teeth of the wheel using a precision-machined nozzle. This nozzle is sized according to the flow range of the unit. The rotational speed of the turbine wheel increases proportionally to the volumetric flow rate.

The microturbine wheel has alternating white and black sections evenly spaced on one surface of the wheel. As the wheel rotates, an infrared beam is reflected off each white section and is directed to a phototransistor which detects each reflected beam and converts them into pulses. As the wheel spins faster, pulse rate increases. When the wheel stops (under zero flow conditions), no pulses are gen-



erated. Consequently, zero drift is not possible and zero adjustments are never required. Processing circuitry provides analog and/or pulse outputs that are linearly proportional to the flow rate.



* US Patents 4,467,660; DE 19680105 T1; GB 2302175B; GB 2332064B; Japan 1770103; other patents pending

FEATURES AND OPTIONS

FLOW RANGES

Flow ranges from 13-100 mLpm up to 1.0-10.0 Lpm are available. Consult the factory for custom requirements.

POWER

Most units may be specified to operate with either 12VDC or 24VDC power. The Model 107 FLO-SENSOR will only work with 24VDC. Various power adapters are also available for use with 12VDC versions.

SIGNAL OUTPUTS

Most units may be ordered with a 0-5VDC output or with both 0-5VDC and pulse outputs. The Model 107 is only available with a 4-20mA output.

ACCURACY/LINEARITY

All models have a standard accuracy specification of $\pm 1\%$ F.S. (including linearity). An improved accuracy specification of $\pm 0.5\%$ is available. NIST traceable calibration certificates are standard for improved accuracy ("H") models and optional for standard units.

FLUID CONNECTIONS

All units have compression type tube fittings as standard. Many alternate fitting types and sizes may be selected as noted in the Fitting Codes Chart.

ELECTRICAL CONNECTIONS

Most units have an integrated 4-pin male connector. To complete connections, either a cable assembly or power adapter should be ordered. Units where the circuit board has been epoxy potted for increased chemical resistance feature an integrated cable with pigtail leads.

WETTED MATERIALS

The wetted materials vary depending on the model number. See the specifications for further details. Viton[®] O-Rings are fitted as standard but may be replaced with EPDM for improved compatibility.

DISPLAYS

McMillan has a comprehensive range of FLO-METERS $^{\circledR}$ with integrated displays. A number of remote displays are also available for use with any FLO-SENSOR or FLO-METER. Please request further information from the factory.



Model 102 FLO-SENSOR shown with 220 Display



Model 107 FLO-SENSOR



Model 101 FLO-SENSOR shown with 220 Display



ORDERING INFORMATION						
Form part number: (Model Code) - (Flow Range) (Power/Signal Output) (Seal) (Bearing Support) – (Fittings)-(Options). For standard options, no specification is necessary.	Code	101	102	104	107	
101 Ryton [®] Liquid FLO-SENSOR [®] 102 Brass Liquid FLO-SENSOR [®] 104 Stainless Steel Liquid FLO-SENSOR [®] 107 Stainless Steel Liquid FLO-SENSOR [®]	101 102 104 107	√	√	✓	√	
Flow Range (mLpm of H ₂ O) Code 13-100 20-200 50-500 100-1000 200-2000 500-5000 1000-10000	3 4 5 6 7 8 9	* * * * * * * * * * * * * * * * * * *	* * * * * * * * * * * * * * * * * * *	* *	* *	
Power / Signal Output Code 11.5-15.0 VDC Power / 0-5 VDC Output 18.0-25.0 VDC Power / 0-5 VDC Output 11.5-15.0 VDC Power / 0-5 VDC & Pulse Output 18.0-25.0 VDC Power / 4-20 mA Output	Standard E T Standard	√	√	* *	√	
Seal Codes Viton® EPDM	Standard Q	✓	✓	✓	*	
Bearing Support Codes Stainless Steel KEL-F Impact Resistant (Stainless Steel)	Standard K N	✓ ✓ ✓	√	✓ ✓	✓	
Fitting Codes (see fitting codes chart on next page for details) 1/8" Acetal Compression Tube 1/4" Acetal Compression Tube 3/8" Acetal Compression Tube 1/4" PVDF Compression Tube 1/8" Brass Compression Tube 1/8" Brass Compression Tube 1/8" Brass Compression Tube 1/4" Stainless Steel Compression Tube 1/4" Stainless Steel Compression Tube 3/8" Stainless Steel Compression Tube 3/8" Stainless Steel Compression Tube 3/8" Stainless Steel Compression Tube 3 mm Stainless Steel Compression Tube 6 mm Stainless Steel Compression Tube 10 mm Stainless Steel Compression Tube 10 mm Stainless Steel Compression Tube 1/4" Acetal Barb (up to 25 psig) 1/4" Stainless Steel Barb (up to 25 psig)	A2 A4 A6 K4 K6 B2 B4 B6 S2 S4 S6 M3 M6 M10 AB		* * * * * * * * * * * * * * * * * * *	* *	* *	
Option Codes Improved ±0.5% F.S. Accuracy Epoxy-Potted PC Board NIST-Traceable Calibration Certificate	H Y NIST	* *	✓ ✓ ✓	✓ ✓ ✓	∀ ∀	
ACCESSORIES Cables and Power Adapters (Order Separately, Required For Operation) Cable with Pigtail Leads, 36" (92 cm) length, 12/24VDC Power Required 110VAC Power Adapter (for 12 VDC Models only) 230VAC Power Adapter (for 12VDC Models only)	100-17T 110-00-08T 110-00-18T	<i>,</i>	<i>* * *</i>	✓ ✓ ✓	~	
Displays (Order Separately, More Information Available) 210R Rate Display, 3½ digit, 5-30 VDC Power 220 Rate/Total Display, 8 digit, battery powered* 250 Multi-Function Display, 115 VAC Power 250E Multi-Function Display, 230 VAC Power	210R 220 250 250E	* * * * * * * * * * * * * * * * * * *	* * *	* * * * * * * * * * * * * * * * * * *	*	

^{*} Use only with T models

Example #1:

102-7E-B4-HY would give you a 102 FLO-SENSOR rated for 0.2-2.0 Lpm. The full scale accuracy would be ±0.5%. The power would be 24VDC, and the output would be 0-5VDC. The electronic PC board would be potted in epoxy for extra protection. ¼" brass compression tube fittings would be installed. An NIST-Traceable calibration certificate would be included due to the H suffix.

Example #2

107-5Q-M10-NIST would give you a 107 FLO-SENSOR rated for 50-500 mLpm. The full scale accuracy would be ±1.0%. The power would be 24VDC, and the output would be 4-20 mA. The standard Viton[®] O-rings would be replaced with EPDM O-rings. 10mm Stainless Steel compression tube fittings would be installed. An NIST-Traceable calibration certificate would be included.

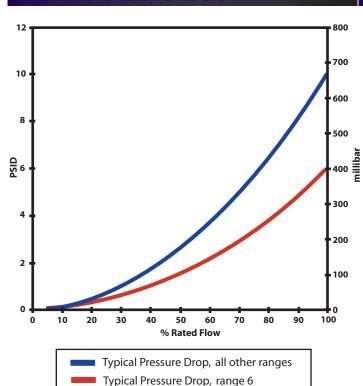


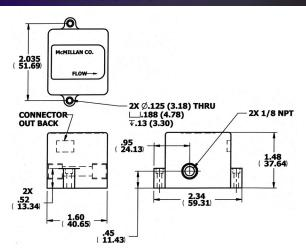
FITTING CODES M10 RANGE A2 K6 AB s s RANGE M10 s 104/107 RANGE K4 K6 S2 S4 МЗ M10 AB SB A6 В6 s s s

S=Standard; O=Optional.

PRESSURE DROP

DIMENSIONS





Dimensions shown are in inches(mm) and do not reflect included fittings. Dimensions shown are for the Model 104 and are similar for other models. Specific dimensional drawings for each model may be requested from the factory.

McMillan Lab/OEM

SPECIFICA	Model 101	Model 102	Model 104	Model 107				
Accuracy (including linearity, best	model 101			model 101				
fit straight line)	Standard: ±1.0% Full Scale "H" suffix: ±0.5% Full Scale							
Repeatability		Standard: ±0.2% Full Scale						
, ,		"N" Suffix: ±0.5% Full Scale						
Pressure Rating	100 psig (6.8 bar)	500 psig (34 bar)						
Temperature Rating	Operating Range: 5 to 55°C							
	Storage Range: 0 to 70°C							
Temperature Sensitivity	±0.2% F.S. or less per °C							
Wetted Materials	Ryton [®]	Brass	316 Stainless					
	316 Stainless*	Ryton®	Ryton [®]					
	Ероху	316 Stainless	Epoxy					
	Glass	Epoxy	Glass					
	Sapphire	Glass	Sap	phire				
		Sapphire						
O-Ring Material			d: Viton® x: EPDM					
Fitting Material (Standard)	Acetal							
Fitting Material (Standard)		Brass	Stainless Steel					
Fitting Material (Optional)	Brass Stainless Steel	Acetal Stainless Steel	Acetal Brass					
Recommended Filtration	Otali liess oteel							
Compatible liquids	25 microns or less							
Compatible liquids	Low viscosity (<10 cS) Translucent or Transparent							
	Minimum amount of entrained air							
0-5 VDC Output Signal	Standard Not Available							
3		Non-Isolated, 2500 ohm minimum load						
Pulse Output Signal	Optional (with suffix "T")			Not Available				
		±3.0% full scale linearity						
	0-400 Hz typical							
4-20 mA Output Signal		Not Available		Standard				
				Non-Isolated				
				Current Loop should not exceed				
				500 ohms				
Power	S	24 VDC @ 65 mA						
	"E" Suffix: 24 VDC @ 35 mA (18-25 VDC)							
Response Time	Typically <1 second for 63% of final value							
Reliability	100,000 Hours MTBF							
Certifications		None						
		73/23/EEC Low Voltage Directive						
Ratings	Standard: IP10 (NEMA 1)							
		"Y" Suffix: IP	67 (NEMA 6)					
Warranty		1 Year	Limited					

*316 Stainless replaced by KEL-F on units with "K" suffix

Viton® – Reg TM E.I. DuPont Dow Elastomers LLC
Ryton® – Reg TM Phillips Petroleum Co
FLO-SENSOR® – Reg TM McMillan Co
FLO-METER® – Reg TM McMillan Co

Brochure 101-S001
© Copyright 2004 McMillan Company.
All rights reserved. Printed in the U.S.A.

McMillan Company P.O. Box 1340 Georgetown, Texas 78627

Toll-Free: 800.861.0231 (U.S.A. only)

Direct: 512.863.0231

Fax: 512.863.0671

Email: sales@mcmflow.com

Website: www.mcmflow.com



